

INSTA

INTRODUCTION

Kindly find the brief out of our INSTA – A Complete Hotel Management Software.

INSTA is a complete solution to manage your Hotel. It comes out with many user friendly features which include:

1. Hotel Management System

- a. Our Hotel Management System is successfully running in many hotel industries. It gives you an ease to work with it very smoothly. It has user friendly features like informative and eye catchy dashboard where in you can get all the information on the finger tip.
- b. Hotel Management System has Check In and Check out Option for the customers with all the required documents. It sends an acknowledging SMS for the customers on their check in and check out.
- c. This software generates various reports and you can have customized reports too.
- d. Naturally by making a Hotel Enquiry you also find out whether the date you want
 - i. Is still available and whether you can actually book the room you like best.
- e. Reservations Leads to reserving of particular type of room for particular guest
 - i. For a given period of time.
- f. There are many features of our software whose beauty is not on this white paper and it has to be explained.

2. Website Integration

We will create a website of your hotel. Payment Gateway integration will be done, anybody can check the availability of room and they can book room from the website.

3. Owner SMS Module

Owner will everyday receive an SMS of daily status report of how many sales occurred and total income from the restaurant. Also, for each Check In Owner will receive an SMS.

4. Attractive and Informative Dashboard:

Dashboard gives us the information of sales happened previous day, total bills generated previous days, total messages, last month expenses incurred, Number of customers, Balance Amount and etc..

5. Sales Module:

a. Sales module is the heart of INSTA. This module lets us to insert our products with all related particulars. It gives an ease even to update and delete the updated products.



b. **Settle Payment:** This sub module allows a front desk officer to generate the bill as in when customers orders the menu with respect to the table number. At the end which ever table pays the bill he/she can settle the payment. As in when the payment is settled, an acknowledge message is sent to the customers registered mobile number.

6. SMS Module:

Any promotional or transactional messages to be sent can be easily sent on just uploading a normal excel file or by manually inserting the mobile numbers.

7. Reports Module:

This module will bring a transparency in the business by giving intact reports on day to day, month to month basis. There are many reports like inventory report, purchase report, sales report, item wise report, daily sale report and many more

8. User Management Module:

- i. This module allows us to create the users for the system like admin, front office and etc.
- ii. This option even lets us to branch wise operation also wherein we have an availability of changing the products from one branch to other.

9. Inventory Management System

- i. This system lets you to manage the inventory.
- ii. Inventory management comes with the reports and easy tracking of inventory.

10. Expense Module



Hotel Management System:

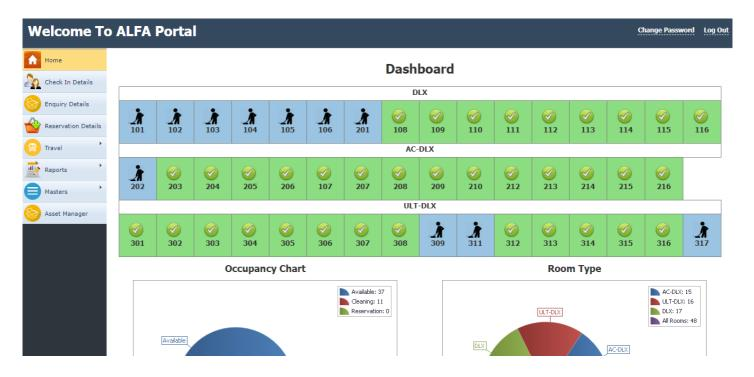


Fig (i) Dashboard

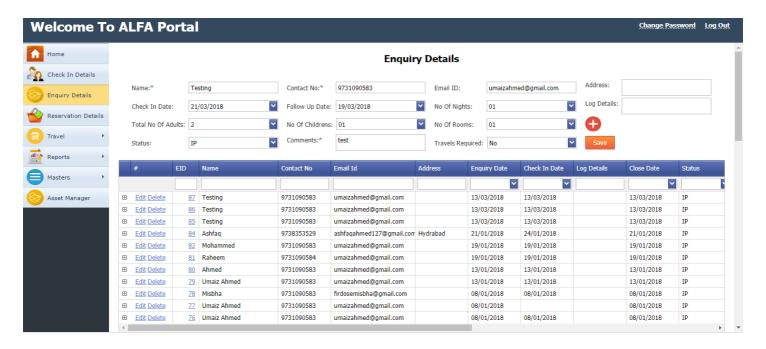


Fig (ii) Enquiry Details



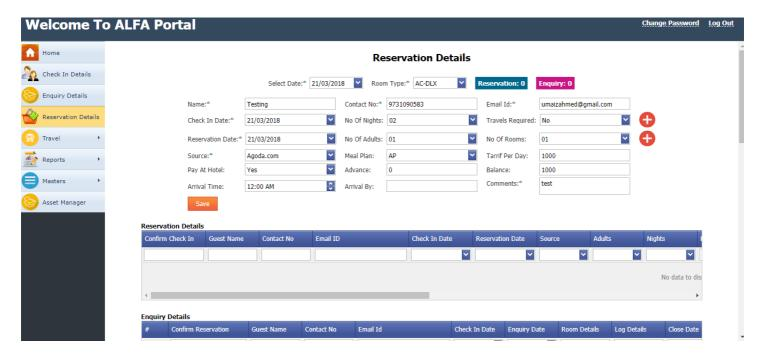


Fig (iii) Reservation Details

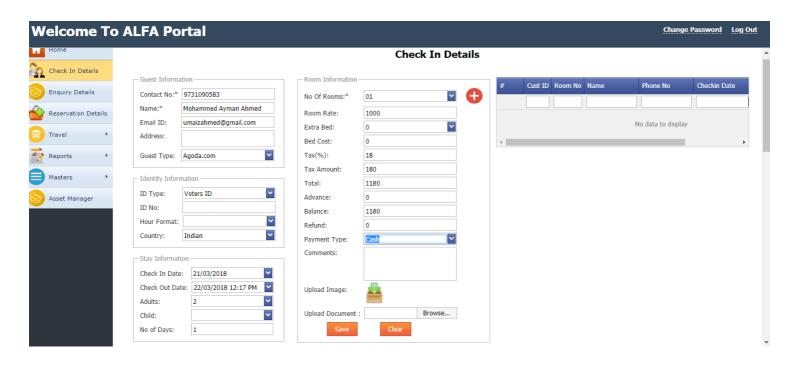


Fig (iv) Check In Details



Print Back

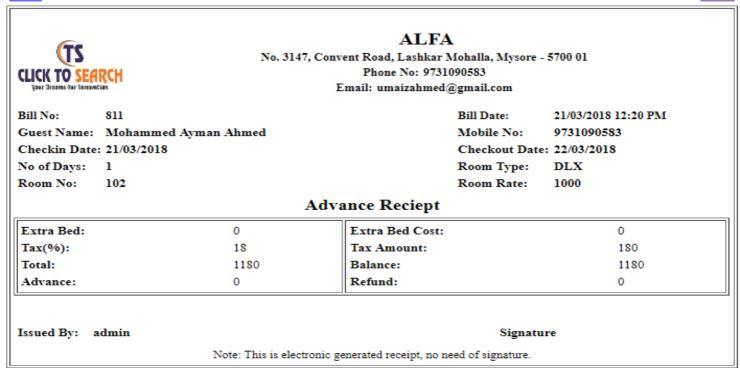


Fig (v) Check In Bill

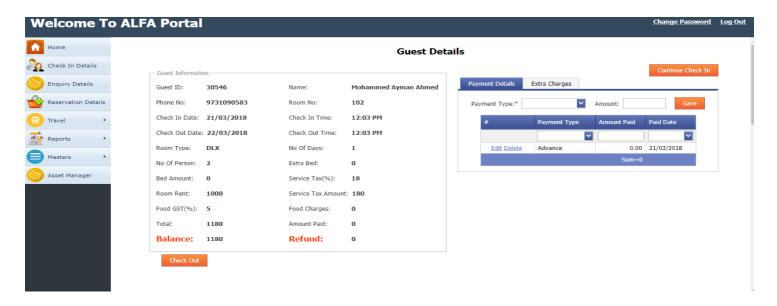


Fig (vi) Guest Details



Print Back ALFA

No. 3147, Convent Road, Lashkar Mohalla, Mysore - 5700 01 Phone No: 9731090583 Email: umaizahmed@gmail.com Check Out Reciept Bill No: 812 21/03/2018 12:23 PM Date: Guest Name: Mohammed Ayman Ahmed Mobile No: 9731090583 Checkin Date: 21/03/2018 Checkout Date: 22/03/2018 Room No: 102 Room Type: DLX Room Details Room Rate: 1000 No of Days: Room Cost: 1000 Extra Bed Cost:0 Total Cost: 1000 Extra Bed: 0

Expense Type Expense Date Amount Tax Amount 18 9 21/03/2018 50 Laundry Sum=50 Sum=9

Other Details

18 59 Tax(%): Other Expense: 180 1239 Tax Amount: Total: Amount in Words: One Thousand Two Hundred and Thirty Nine Only

Issued By: admin

Signature

Note: This is electronic generated receipt, no need of signature.

Fig (vii) Check Out Bill

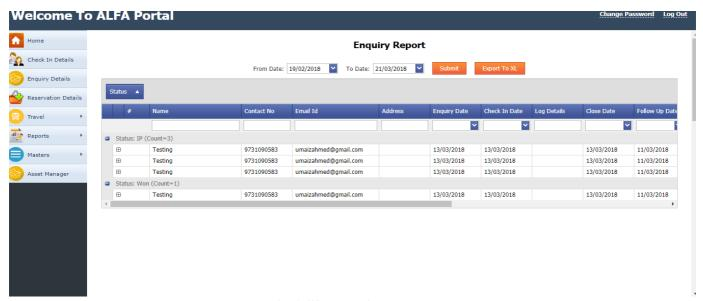


Fig (viii) Enquiry Report



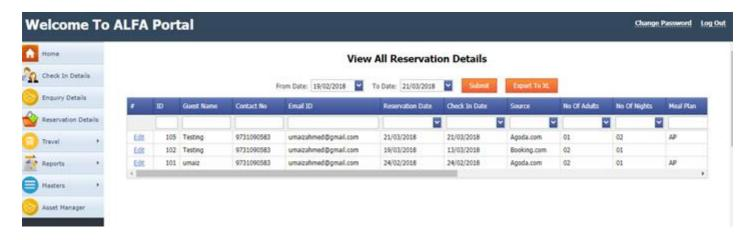


Fig (ix) Reservation Report

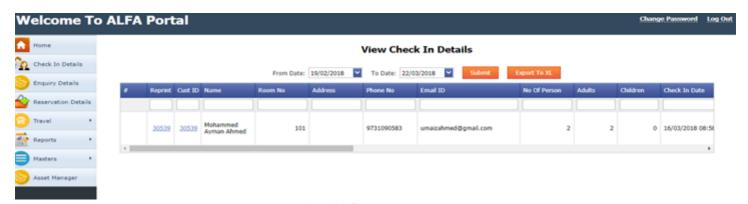


Fig (x) Check In Report

Attractive and Informative Dashboard:

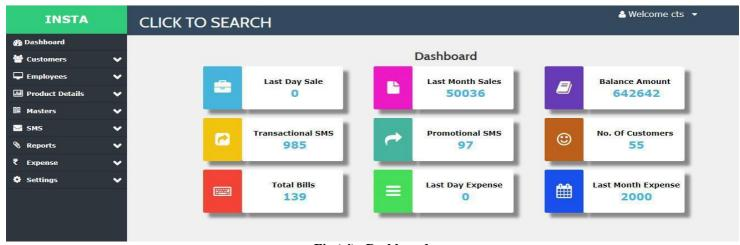


Fig (xi) - Dashboard

Dashboard gives us the information of sales happened previous day, monthly wise sales, total bills generated, previous days expense, monthly expense, total messages left (which includes Transactional and promotional SMS Balance), Number of customers, Balance Amount and etc.,



Product Details:

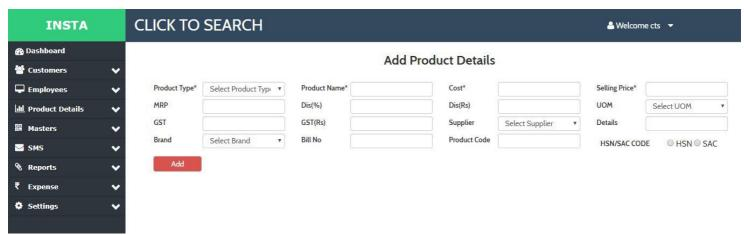


Fig (xii) (a) - Add Product Details

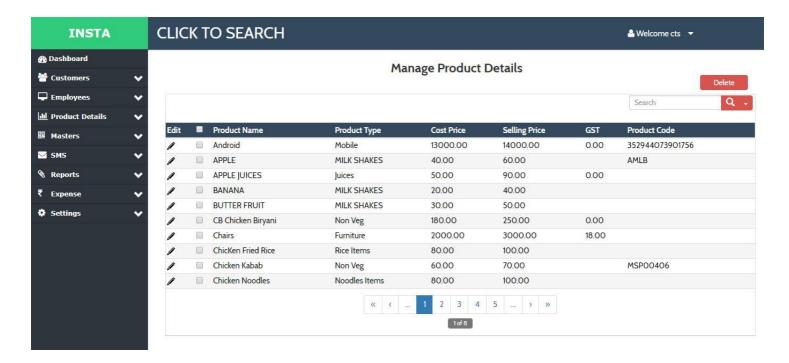


Fig (xi) (b) - Manage Product Details

This module lets us to insert our products with all related particulars. It gives an ease even to update and delete the updated products.



Sales Module:



Fig (xiii) (a) – Generate KOT

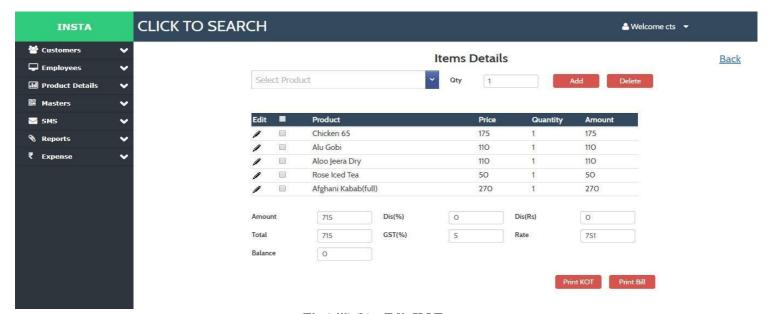


Fig (xiii) (b) - Edit KOT

- This billing software can handle current taxes of different parts of India, Taxes of different countries and are already ready for tax changes like VAT
- INSTA billing software can handle very large data at a very good speed. It offers you to identify and add the item quickly to the invoice using barcode scanner, easy election of item name.
- INSTA is smart billing software that handles the task of applying correct price to the item very efficiently. It will consider all specification and current date time. For example customer for whom bill is being made, the retail outlet from where bill is being made, current date and time for currently active promotions, inspection of different items from the bill to apply appropriate promotions.
- When an operator adds any item into an invoice, correct price are assured to be applied automatically by INSTA which is the main aspect of any billing software. Sales Module has a module by name KOT (Kitchen Out Time) which generates a KOT Bill in the kitchen so that Chefs will get to know what is



- ordered by the customers. And Stewards will get to know which order to given to the customer by looking at table number and hall type written on the bill.
- Here based on hall type products will be loaded with proper prices.
- If the customer demands for more items or if he wills to cancel any item, same KOT can be edited by clicking the button shown in Fig (c)(I) (written as Table No) on right side of grid. And as shown in Fig (c) (II) items can be added or deleted based on customer demand. If new items are added to the same KOT once again a KOT bill will be generated with same KOT No.
- If the customer demands for bill, Bill can be generated and GST Amount gets automatically added to the total amount of the bill and note this amount will not be included to our sales amount until the payment is done.

Settle Payment:

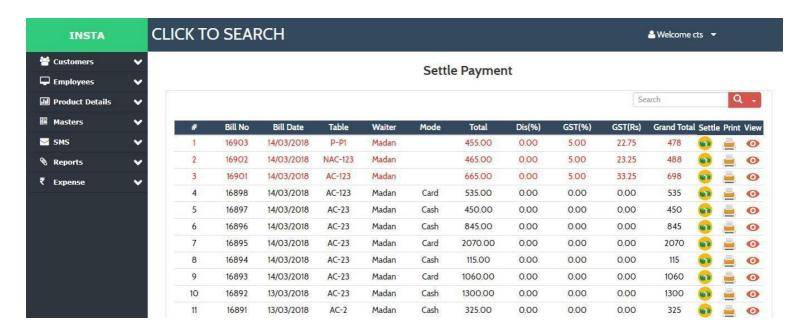


Fig (xiv) – Settle Payment

This module allows a front desk officer to generate the bill as in when customers orders the menu with respect to the table number. At the end which ever table pays the bill he/she can settle the payment. As in when the payment is settled, an acknowledge message is sent to the customers registered mobile number. Here Multiple Payment, Reprint Bill option is also available.

- Bill Reprint is possible.
- View Details allows the admin to view the bill details.



Sales Report:

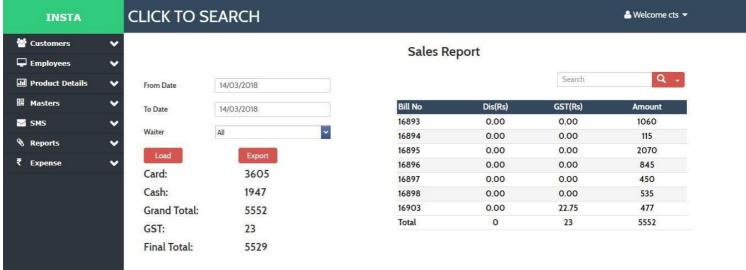


Fig (xv) - Sales Report

- 1. Sales report gives us the information of sales happened previous day, previous month.
- 2. On selection of desired dates of report, sales report can be obtained.
- 3. It also gives the information of Amount received by Cash and Card.
- 4. If the customer has balance, SMS can be sent to that particular customer by selecting the check box.
- 5. Export to XL option is also available.
- 6. This report gives you the information about the person who sold the items along with Bill No and Total Amount of the bill.

Item Wise Sales:

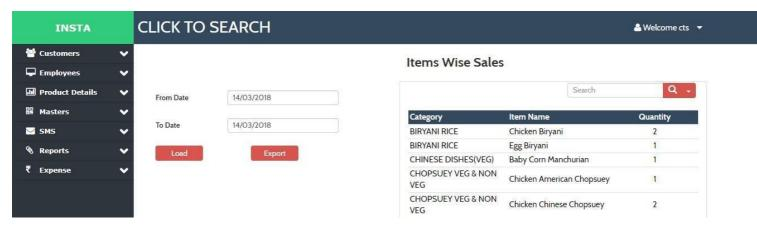


Fig (xvi) – Item Wise Sales Report

Item wise sales Report gives us the complete information of total quantity of items used. On selection of desired dates of report, Item wise sales report can be obtained. Export to XL option is also available.



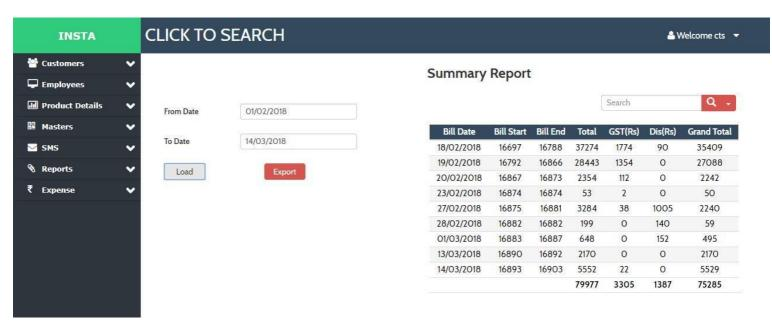
Category Wise Report:



Fig (xvii) - Category Wise Report

Category wise Report gives us the complete information of total no f items used based on category. On selection of desired dates of report, Category wise report can be obtained. Export to XL option is also available.

Summary Report:



Summary Report gives us the complete information of bill start and bill end number date and the sum of total amount received with respect to date. On selection of desired dates of report, Summary report can be obtained. Export to XL option is also available.



Inventory Management System:

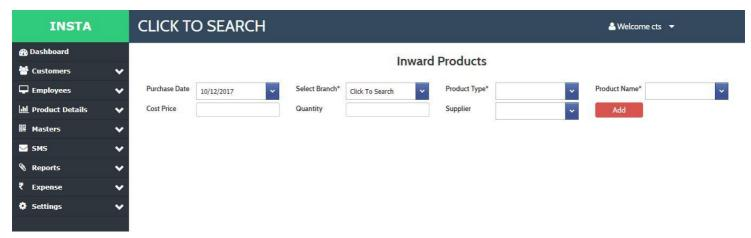


Fig (xviii) - Inward Products

- a. This module lets you to manage the inventory.
- b. Inventory management comes with the reports and easy tracking of inventory.

Available Stock Report:

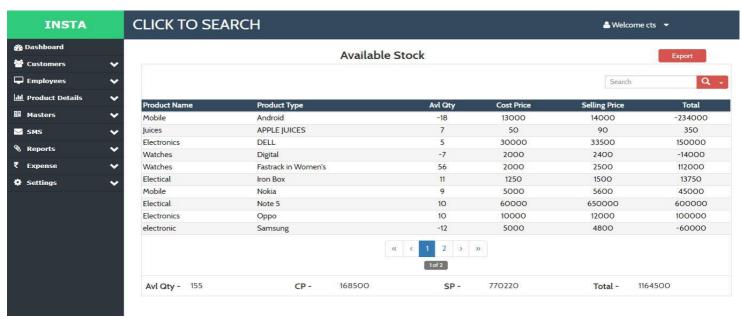


Fig (xiv) - Available Stock Report

INSTA provides stock management as one of its key features. Managing inventory or large number of items is a critical requirement of any retail business. This easy stock management software provides many intuitive ways of managing, tracking and correcting your stock. With this stock management software you can regularly track and correct your physical stock to match with your database.



Expense Module:

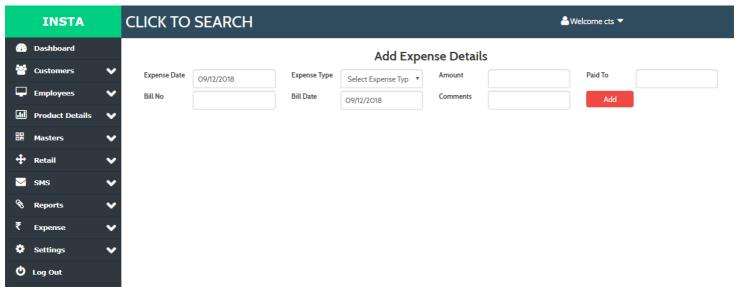
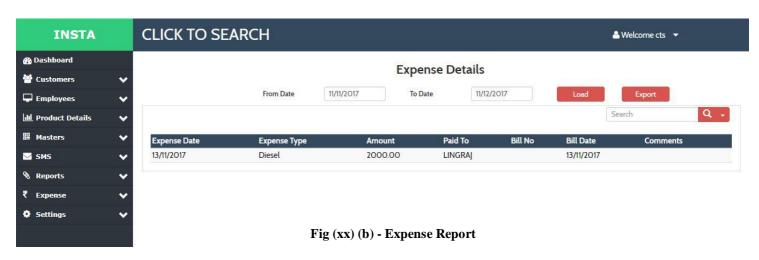


Fig (xx) (a) – Add Expense Details

This module lets us to insert expense details with all relevant information. It gives an ease even to update and delete expense details.

Expense Report:



- Expense Report gives us the information of expense happened previous day, previous month with all relative details.
- On selection of desired dates of report, expense report can be obtained.



Transactional SMS Module:

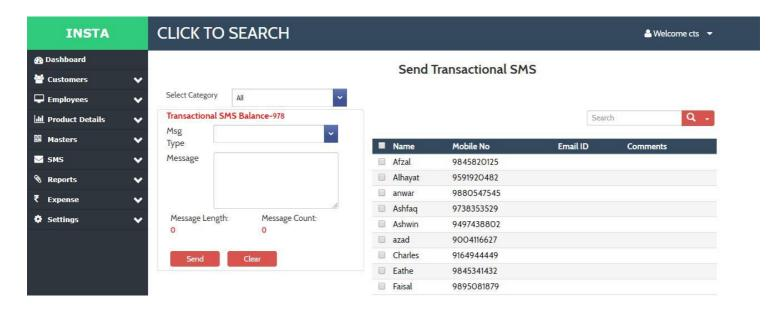


Fig (xxi) - Transaction SMS Module

Transactional SMS are sent to your customer to pass on information necessary for using your product or service. And you can send SMS in bulk.

Transactional SMS Status:

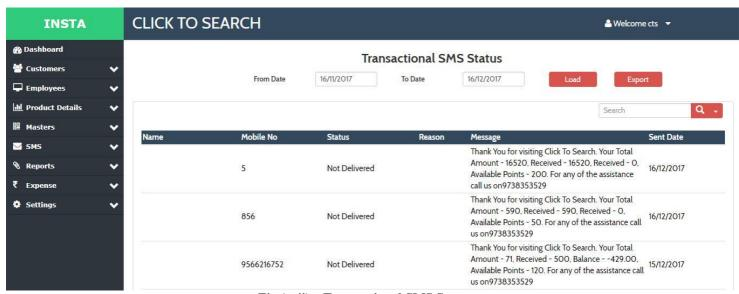


Fig (xxii) - Transactional SMS Status

We will also provide you the report of transactional SMS where in you can view the message status. We also give the reason if the message is not delivered.



Promotional SMS Module:

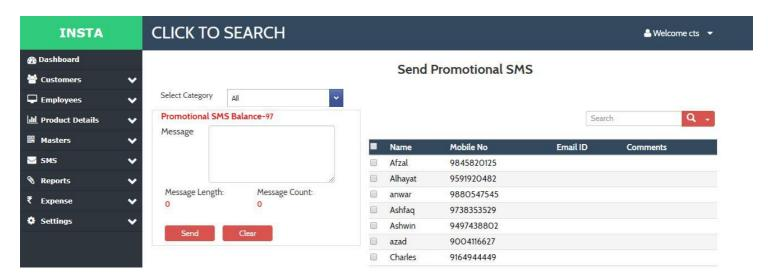


Fig (xxiii) – Promotional SMS Module

Promotional SMSes are sent with the objective of promoting your product or service. And you can send SMS in bulk.

Promotional SMS Status:

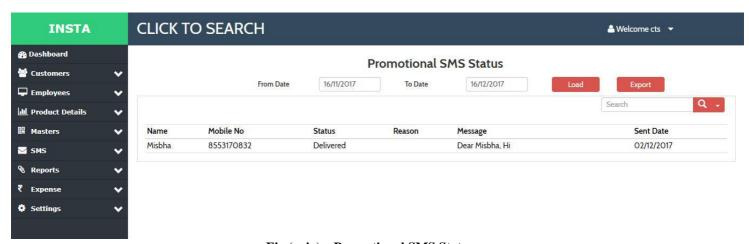


Fig (xxiv) - Promotional SMS Status

This Report gives us the information about the promotional SMSes sent to customers, on which date messages were sent, we also provide the reason if the message is not delivered.