



BILLING SOFTWARE WITH GST SUPPORT

Address: 05, RS Naidunagar Main

Road Near Pushpa Ashrama,

Ring Road Mysore-57007.

Phone No: 8892905117, 9738500816

Email ID: info@clicktosearch.in

Website: www.ClickToSearch.in



INSTA

INTRODUCTION

INSTA is simple, efficient, online GST Billing Software. INSTA is a complete solution to manage your Business. This billing software can handle current taxes of different states of India, Taxes of different countries and are already ready for tax changes like GST. INSTA billing software can handle very large data at a very good speed. It offers you to identify and add the item quickly to the invoice using barcode scanner, easy election of item name. Can be used for single branch business establishments as well as for Multi branch showrooms with Godowns or Warehouses. It comes out with many user friendly features which include:

- Dashboard
- Sales Module
- Products Management
- Inventory Management
- Quotation
- Expense Module
- Single and Multiple branch Module
- Retail Shops Module
- Barcode System
- Bulk SMS Module

Attractive and Informative Dashboard:

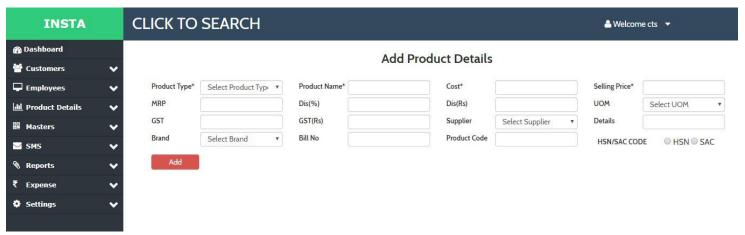


Fig (a) - Dashboard

Dashboard gives us the information of sales happened previous day, monthly wise sales, total bills generated, previous days expense, monthly expense, total messages left (which includes Transactional and promotional SMS Balance), Number of customers, Balance Amount and etc.,



Product Details:



 $Fig\ (b)\ (I)\ \textbf{-}\ Add\ Product\ Details}$

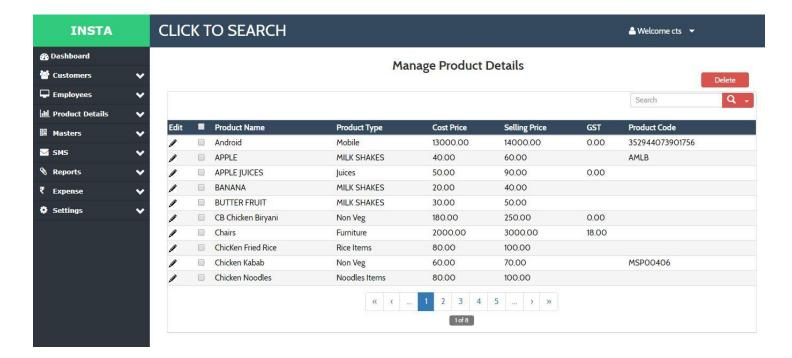


Fig (b) (II) - Manage Product Details

This module lets us to insert our products with all related particulars. It gives an ease even to update and delete the updated products.



Inventory Management:

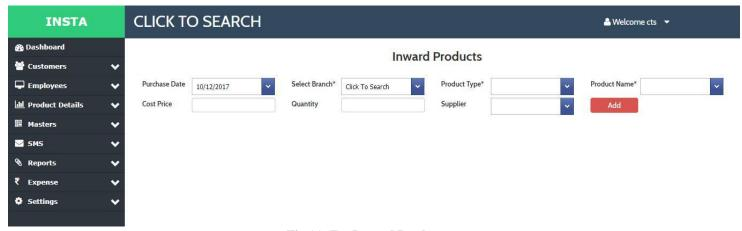


Fig (c) (I) - Inward Products

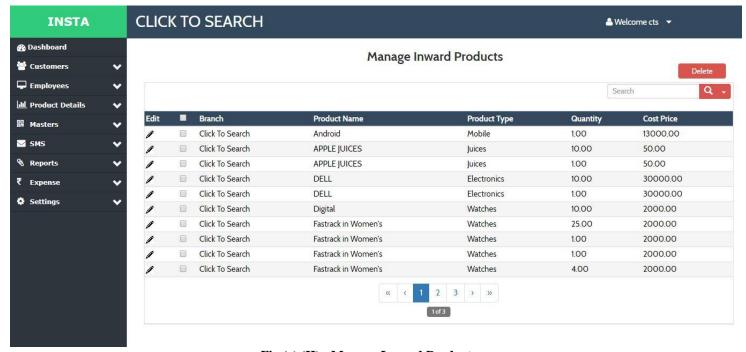


Fig (c) (II) - Manage Inward Products

Inventory Management System

- a. This system lets you to manage the inventory.
- b. Inventory management comes with the reports and easy tracking of inventory.



Sales Module:

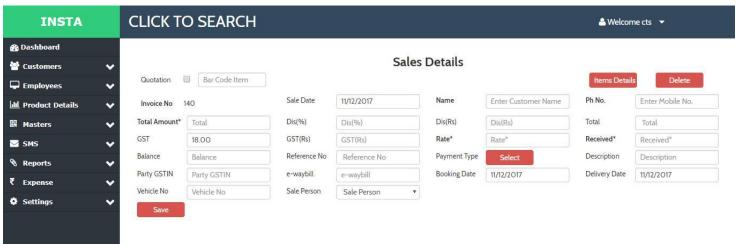


Fig (d) - Sales Module

- This billing software can handle current taxes of different states of India, Taxes of different countries and are already ready for tax changes like GST
- INSTA billing software can handle very large data at a very good speed. It offers you to identify and add the item quickly to the invoice using barcode scanner, easy election of item name.
- INSTA is smart billing software that handles the task of applying correct price to the item very efficiently. It will consider all specification and current date time. For example customer for whom bill is being made, the retail outlet from where bill is being made, current date and time for currently active promotions, inspection of different items from the bill to apply appropriate promotions.
- When an operator adds any item into an invoice, correct price are assured to be applied automatically by INSTA which is the main aspect of any billing software.
- **Points** will be allocated to a customer on purchase of each product.

Quotation Option

- Here in this module if a customer asks for **quotation** by just clicking the check box and adding item details you can give a customer a quotation bill.
- Invoice no and quotation number is different.
- Once **Bill** gets generated, a **SMS** will be sent to the customer based on purchase details.



Sales Report:

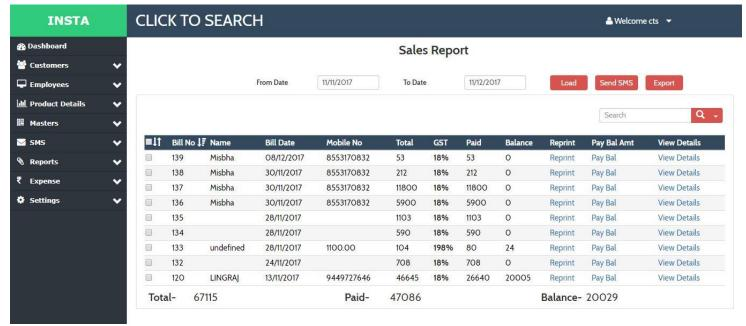


Fig (e) - Sales Report

- Sales report gives us the information of sales happened previous day, previous month.
- On selection of desired dates of report, sales report can be obtained.
- It also gives the information of Paid Amount and Balance Amount.
- Bill Reprint is possible.
- If the customer has balance, SMS can be sent to that particular customer by selecting the check box.
- View Details allows the admin to view the bill details.
- Balance payment is also possible in the same module.
- Export to XL option is also available.



Quotation Report:



Fig(f) - Quotation Report

Quotation Report gives us the complete information of quotation details, if the customer is satisfied with the quotation given then then same **Quotation** can be converted to **Invoice** by just one click.

Available Stock Report:

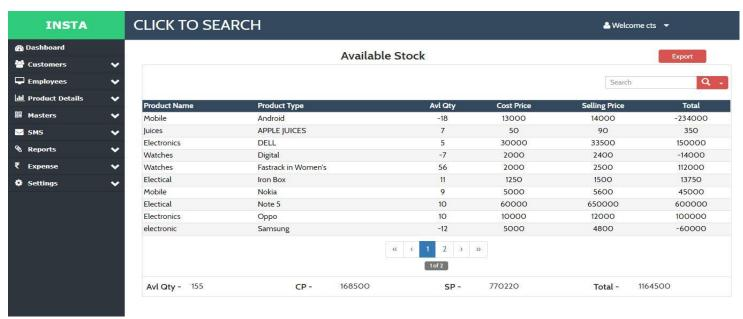


Fig (g) - Available Stock Report

INSTA provides stock management as one of its key features. Managing inventory or large number of items is a critical requirement of any retail business. This easy stock management software provides many intuitive ways of managing, tracking and correcting your stock. With this stock management software you can regularly track and correct your physical stock to match with your database.



Customer Points Report:

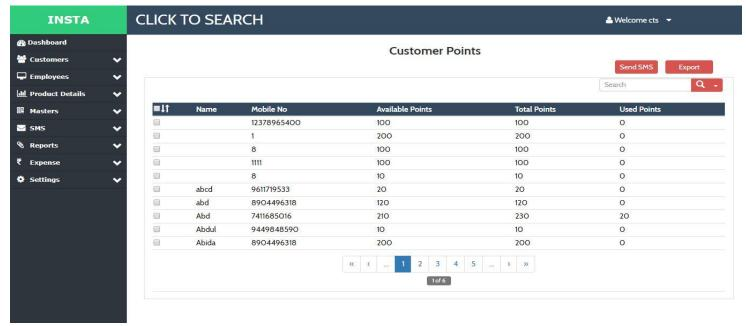


Fig (h) - Customer Points Report

This report provides us the information of points allocated to the customer.

Expense Report:

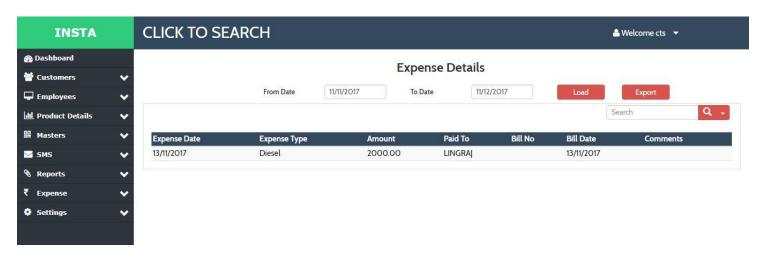


Fig (i) - Expense Report

- Expense Report gives us the information of expense happened previous day, previous month with all relative details.
- On selection of desired dates of report, expense report can be obtained.



Transfer Product Module:

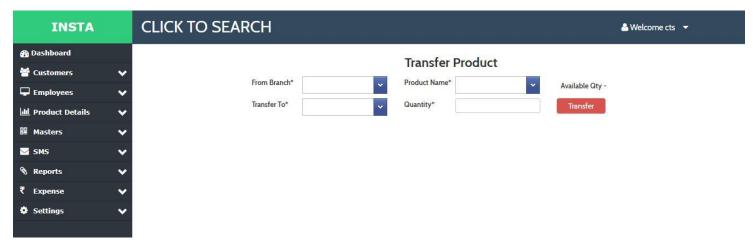


Fig (j) (I) - Transfer Product Module

If Your Business has multiple Branches this module enables the admin to transfer the product from one branch to another branch. Product will be deducted from branch from which products are sent and the same product gets added up to the branch to which products were transferred.

Transferred Products Report:

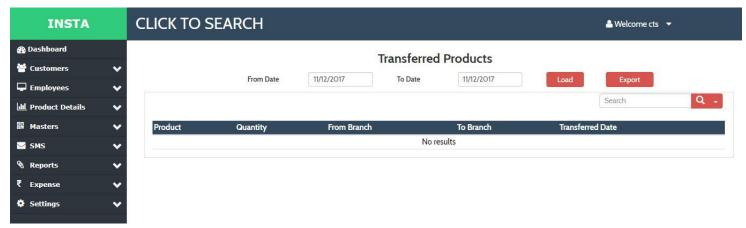


Fig (j) (II) - Transferred Products Report

- This report gives us the information of number of products transferred.
- Export to XL option is also available.



Purchase Return Module:

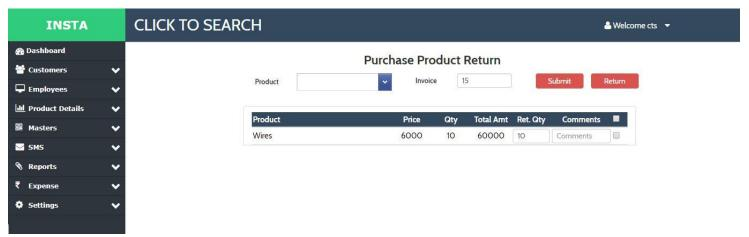
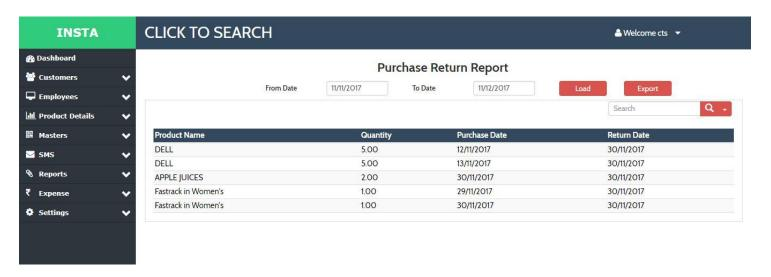


Fig (k) (I) - Purchase Return Module

We also have purchased product return option

Purchase Product Return Report:



 $Fig\ (k)\ (II)\ \hbox{- Purchase Return Module}$

• On selection of desired dates of report, product returned report can be obtained.



Sale Persons Report:

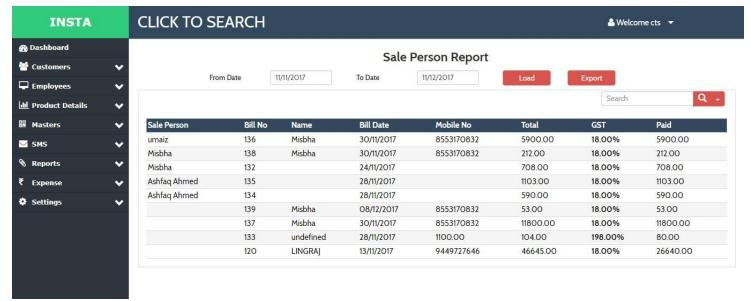


Fig (l) - Sale Persons Report

• This report gives you the information about the person who sold the items along with Bill No and Total Amount of the bill.

Product Report

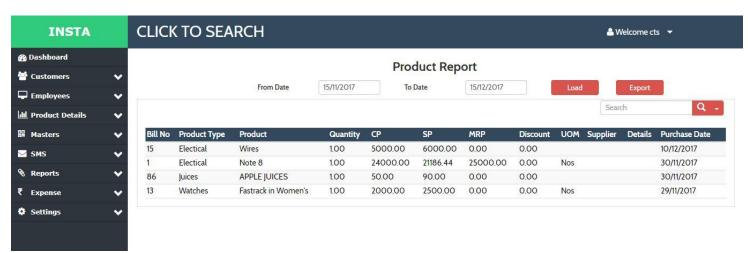


Fig (m) - Products Report

Products Report gives us the information of Products, when the product was purchased, supplier, Selling Price, M.R.P and so on.



Transactional SMS Module:

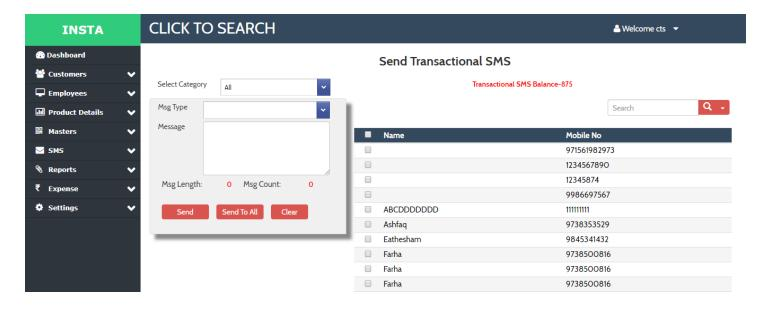


Fig (n) – Transaction SMS Module

Transactional SMS are sent to your customer to pass on information necessary for using your product or service. And you can send SMS in bulk just by clicking the Send To All Button.

Promotional SMS Module:

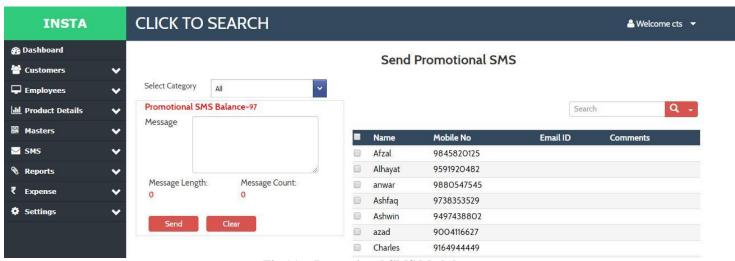


Fig (o) – Promotional SMS Module

Promotional SMSes are sent with the objective of promoting your product or service. And you can send SMS in bulk.



Transactional SMS Status:

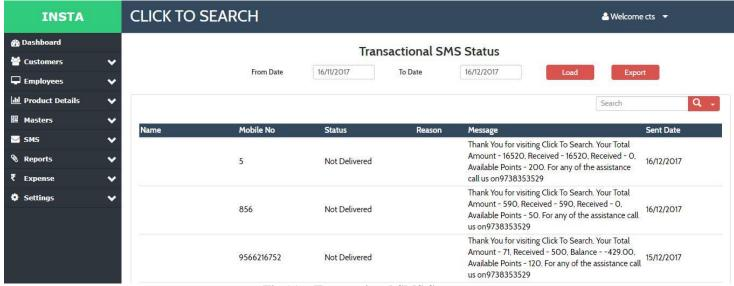
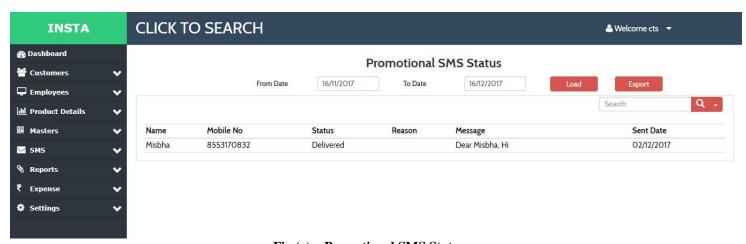


Fig (o) - Transactional SMS Status

We will also provide you the report of transactional SMS where in you can view the message status. We also give the reason if the message is not delivered.

Promotional SMS Status:



 $Fig\ (o)-Promotional\ SMS\ Status$

This Report gives us the information about the promotional SMSes sent to customers, on which date messages were sent, we also provide the reason if the message is not delivered.



Billing For Retail Shops:

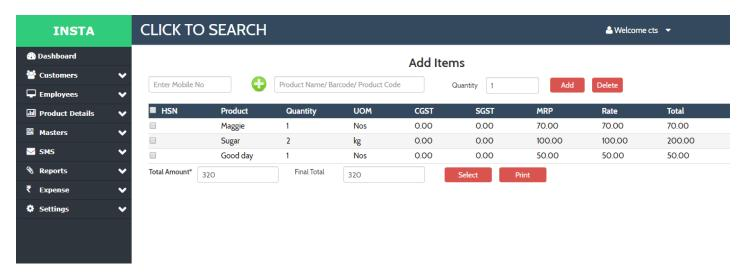


Fig (p) - Retail Products

- This module is designed to handle all the needs of the individual shop or retail chain in a very efficient, effective and accurate way. Retail Billing Software is feature rich software with highly flexible configurations.
- **Barcode Management**: Helps encode & centralize all products information in a barcode so that it becomes simple for store owners to quickly & accurately track products.
- When an operator scan/add any item into an invoice, correct price are assured to be applied automatically by INSTA which is the main aspect of any billing software.
- If the barcode is damaged due to any reason we even have an option of selecting the product by entering the barcode code manually.
- **Points** will be allocated to a customer on each invoice.
- Multiple Payment Option is also available